Passenger Trains on the Narrower Gauge

Adapted from a Convention presentation by Greg Stephenson and David Mewes

Copyright © 2010. May be reproduced for non-commercial use only; contact the CaneSIG/MRQC coordinator for any other use.

Part 1: Introduction

Despite the large areas of coastal Queensland that 1948 and replaced by an 0-4-2T named R D Rex. the sugar industry railways covered, the majority of the 2' (610mm) gauge trackage has always solely been used for the transport of sugar cane to the local mill and, in some cases, raw sugar to a local wharf for forwarding to larger ports by coastal steamers or lighters.

One writer, some fifty years ago, surmised that the rail network around one particular sugar mill had been developed almost solely for the purpose of transporting local people to and from town and cane cutters to and from their labours in the canefields. However, nothing could be further from the truth as the transport of passengers by these railways has been relatively rare. Passenger trains for the use of cane cutters, unlike places like Cuba, were certainly non-existent.

It is hoped that this paper can generate ideas for modelling a shire or cane railway/tramway system by demonstrating that the 2' gauge railways did not just transport sugar cane. Whilst these passenger operations were rare they are never-the-less interesting and an important part of our social and cultural heritage.

Douglas Shire Tramway

On the 1st November, 1897, the Douglas Divisional Board decided to petition the Government for a loan under The Tramways Act to build a two foot gauge line from Port Douglas to Mossman with a branch line to the Mowbray River. The Chairman of the Divisional Board, Mr. Andrew Jack opened the tramway on 1 August, 1900. Construction of a branch line along Cassowary Creek was commenced in 1909 but not completed until 1916. This branch was intended for the haulage of sugar cane only.

The Board's first locomotive was a typical John Fowler 0-6-0T built in 1901 and named Faugh-A-Ballagh, which is Welsh and literally means "Clear the way". The second locomotive to be purchased was one of only three of its type to come to Australia and was unique in Queensland. Named DOUGLAS, it was a Mallet compound locomotive built by miles away to convey the Governor and his party to weighed little more than the Fowler loco. It could especially the previous day for the use of the haul 124 tons of bagged sugar from Mossman to Port Governor. The description given said that it had a

built by Perry Engineering.

There were at least two passenger cars on the Douglas Shire Tramway. One was a cross bench toast-rack style vehicle with doorways fitted with canvas blinds and a combined baggage/toast-rack coach. This latter vehicle still exists today, preserved at Port Douglas along with the Fowler, Faugh-A-Ballagh.



Mallet locomotive DOUGLAS on a mixed train on the Douglas Shire Tramway

The Douglas Shire Council tramway workshops converted an International bus into a rail motor in the 1930s for use in the slack season. The rail motor did not last long. The completion of the Cook Highway in 1933 ended Mossman's isolation and doomed the passenger train service.

The Shire tramway then became a sugar cane tramway for hauling cane to the mill and bagged raw sugar from the mill to the wharf. The changeover in the late 1950s to palletising the bagged sugar saw a change to road transport as well and the Douglas Shire Tramway was sold to the Mossman Mill in 1959. The section from Ferndale Junction, on the line to Mowbray, and Port Douglas was pulled up. The line now hauled harvested sugar cane only.

Mourilvan Mill


The earliest recorded use of a cane railway being used to provide a passenger service is perhaps that of Mourilyan Mill. The *Queenslander* on 22 March, 1884 reported on a special train that was run from Mourilyan Harbour to the Mourilyan Mill about seven Orenstein & Koppel. It was a powerful machine, yet the mill. It mentions that the carriage had been built Douglas compared with the 104 tons hauled by canvas awning and was not unlike the style of an Faugh-A-Ballagh. The DOUGLAS was scrapped in Irish jaunting car-if you know what that is. There

were several other visits by Government Ministers 0Ts. The last steam locomotives purchased were and various dignitaries over the next few years and three Fowler 0-6-2 tender engines. These were all each time a passenger train was provided from the harbour to the mill.

Geraldton Tramway/Innisfail Tramway

The Johnstone Divisional Board was another local authority which took advantage of the State Government's Tramways Act of 1882.

The Board commenced building a tramway from Geraldton in 1899 with the consulting engineer, George Phillips, supervising. The line was built to Nerada with a branch towards South Johnstone. Two John Fowler 0-6-0Ts were purchased along with two bogie passenger cars built by Orenstein & Koppel having a capacity of 20 passengers each. A number of bogie open wagons and 4-wheel log bogies were also produced by Arthur Koppel.



Decauville Coach used by the Colonial Sugar Refining Company, Victoria Mill, Ingham. Sign indicates 'First Class'.

The tramway was taken over by the Queensland Government and passed to the Queensland Government Railways in July, 1914. The tramway was extended to connect with Mourilyan Mill's line to Mourilyan Harbour which had also been acquired by the Government.

goods service as well as haulage of sugar cane and raw sugar in the season. During the early 1920s the line was an important link in the construction of the North Coast Line. Passenger services were operated between Innisfail and Garradunga over both the Innisfail Tramway and the tramlines of the Colonial Sugar Refining Company's Goondi Mill whilst the railway bridge was being built over the North Johnstone River. During 1921-22 the highest number carried in that period amounted to 61,049 tons. Almost 20,000 tons of this was sugar cane and the remainder was made up of general merchandise. flour, coal, timber and raw sugar.

Goods traffic had risen to almost 130,000 tons in 1934 but 95% of this was now sugar cane and raw sugar. Regularly scheduled passenger services disappeared from the advertised service in 1937 although services gained some popularity during the Second World War. However, by 1948, passenger services ceased altogether.

Over the years, the two former Geraldton Tramway locomotives were supplemented by further Fowler 0-6-0Ts and several ex-British War Dept. Hunslet 4-6-

classed using the standard Queensland Government Railway steam locomotive classification scheme --6D 8 1/2 for the Fowler 0-6-0Ts, 6D9 1/2 for the Hunslet 4-6-0Ts and B9 1/2 for the Fowler tender locos.

Three open "toast-rack" style bogie coaches were built for the tramway at Ipswich Railway Workshops in 1915. Ipswich also built a total of six enclosed coaches and Townsville Railway Workshops built a further two. Two dainty little 7 foot long brake vans were built at Townsville Workshops around 1923. Ipswich and Townsville Railway Workshops also supplied all the goods rolling stock.

The Innisfail Tramway became a sugar cane and raw sugar carrier only and in 1977 it was sold to the two sugar mills that it served-South Johnstone and Mourilyan.

Hinchinbrook Shire Council/Stone River Tramway/Victoria Mill

The Hinchinbrook Divisional Board, based on the township of Ingham, was formed in 1879. Several sugar plantations existed in the district as early as 1873. The Colonial Sugar Refining Company's giant Victoria Mill entered the local scene when it first crushed in 1883. The Company introduced two foot gauge tramways for the haulage of sugar cane right from the start. The tramway was also used to remove bagged sugar to a wharf at Halifax where it was collected by lighter and forwarded to Dungeness. It would then be transferred to larger coastal vessels for shipment.

The lines were used to provide a passenger and Transport was becoming a serious problem by 1895, as the Herbert River began to silt up, reducing the accessibility of lighters even as far as Halifax. In that year the Colonial Sugar Refining Company and the Hinchinbrook Divisional Board reached an agreement where the Company would construct a tramline from Halifax to Lucinda Point and extend its line from the Victoria Mill to the township of Ingham. The Divisional Board obtained a loan from the Government to build a jetty at Lucinda Point and erect sheds. The Board of passengers were carried at 108,458. Goods traffic also agreed to provide the right-of-way for the tramline. The line and jetty were ready for operation by September, 1896.

> In 1898, the Hinchinbrook Divisional Board and the Colonial Sugar Refining Company again reached agreement regarding the construction of a further tramway. Tin was being mined in the hills west of Ingham and farms were being developed along the Stone River, also to the west of the town. The Company agreed to purchase the firewood from land clearing and also purchase sugar cane grown by the Stone River farmers. The State Government approved a further loan immediately and the line was completed in July, 1900.

transport in the district for many years. As well as British warship HMS Pyramus, in July, 1907. passengers, it carried commodities such as tin, wolfram, hides and tallow to Lucinda and timber for the local sawmills in Ingham.

supplied by the Company from the Victoria Mill. There were three bogie coaches available for was convenient for passengers. Fares were 1/- for passengers on the Lucinda Point Tramway. One was an open vehicle and the other two were roofed. These were the days of segregation and the roofed vehicles were available for whites only whilst the open carriage was known as the "nigger" carriage. A 4-wheel coach fitted with cross seating was generally used on the Stone River Tramway. The locomotive crews were supplied by the Company as were staff at the various depots (goods shed) but the train guard was supplied by the Board.

A 4-wheeled insulated box wagon was used for transporting perishable foodstuffs to farmers. This vehicle, known as the "bread and meat van" and one covered coach still exist to-day. The former is preserved at the Illawara Light Railway Museum Society's site at Albion Park in New South Wales and the latter is preserved along with the Hudswell Clarke locomotive "Homebush" at Victoria Mill. This coach is purported to have been built by Decauville.

The opening of the Government Railway line between Townsville and Ingham on 1 December, 1919 meant the end of much of the passenger traffic to Lucinda Point, as it was more convenient to travel by train direct to Townsville rather than by tram to Lucinda Point and then the coastal steamer.

The Hinchinbrook Shire Council's tramways were sold to the Colonial Sugar Refining Company in 1929.

A road built in the early 1930s, as part of unemployment relief, finally ended passenger services on the line to Lucinda Point. Up until this time the tramway had been the only way for wharf labourers and local residents to get to Lucinda Point from Ingham.

Moreton Mill

The Moreton Mill appears to have been the only sugar mill to seriously develop a passenger train service. Perhaps, even in those early years, the attractions of the future "Sunshine Coast" were already evident.

tramways were horse worked and it was not until from photographs. The builders and how many 1904 that they received their first steam locomotive.

It is claimed that the mill provided a limited passenger service between Nambour and Cedar Tree, about 5 1/2 miles east of Nambour in 1907. The mill ran an occasional special excursion train using cane trucks fitted with temporary seating. One such excursion was operated from Nambour to the

The tramway was the only reliable means of Cedar Tree for the benefit of visiting sailors from the

A passenger car capable of carrying 32 passengers was built in 1909 and a twice daily service was commenced between Nambour and the Cedar Tree. Locomotives used on the Shire Tramways were Passengers were collected next to the Club Hotel in Mill Street and stops made along the line where it adults and 6d for children with infants free.

> A special excursion ran in August, 1911 conveying visitors from Brisbane and local residents to the banks of the Maroochy River to celebrate the opening of the 4 mile long extension to the Maroochy River Flats.

> The passenger service was extended from the Cedar Tree to Deepwater on the Maroochy River in 1912.

> Following the opening of the "River Bridge" (Lift Bridge) in 1921 and the completion of the line to Coolum Beach in 1923 a regular passenger service to Coolum was initiated. The Brisbane Courier dated 15 February, 1923 states that the petrol engine which had suffered a recent mishap would be running in time to cater for the Coolum Easter Holiday traffic. The Brisbane Courier for the 13th July, 1234 further states that the mill engine will soon be able to run right through to Nambour (from Coolum).

> A passenger service was still being provided to Deepwater on the Maroochy River in 1924 but this was facing stiff competition from motor buses. It was found that there were decreased passenger and freight on these services because of this competition. Passenger traffic to Coolum however, seemed to be quite good as there were virtually no roads in the area with auctioneers Isles, Love offering land for sale in the area next to the magnificent Coolum Beach.

> The Coolum Beach Syndicate, in 1925, offered the mill £150 towards the £230 needed to extend the Coolum line a further 20 chains closer to the beach and passengers and goods were being transported to the new terminus by December that year. In 1927, the Coolum Beach Progress Association, using material donated by the Moreton Mill built a shed and platform at the Coolum Beach terminus.

> Steam locomotives "Coolum" and "Eudlo" generally operated the passenger services but the "Vanguard" petrol locomotive, built by Purcell Engineering in Sydney would also be used from time to time.

The Moreton Mill first crushed in 1897. Early Little is known about the coaches used other than vehicles were employed or whether some were part of the Maroochy Shire Council's Mapleton Tramway stock is uncertain. They all appear to be bogie vehicles and mostly are "toast rack" style open coaches with cross bench seating. Many excursions were run using these purpose built coaches and the

temporary seating.

The Mill Company ceased making locomotives and rolling stock available for these services in 1936. In 1939, the mill company refused a request to operate an excursion tram to Deepwater as they considered the use of cane trucks as "too dangerous".

Mapleton Tramway

In 1914, the Maroochy Shire Council, purchased from the Moreton Mill all the tramlines to the west of the mill, a Shay locomotive, two passenger cars and a number of other wagons. The mill line already climbed one escarpment to the Dulong district, was now extended up a second range to link with the Stannary Hills/Irvinebank Tramway. township of Mapleton.

The line was worked with two small 12 ton Shay geared locomotives. The first was built in 1908 for the Moreton Central Mill and named "Dulong". It was taken over in 1914, with the tramways west of the An amendment to the Mining Act in 1902 permitted mill. The Maroochy Shire Council also purchased a the carriage of goods and passengers on mining second Shay in that year, named "Mapleton".

In 1921, it is recorded that the Mapleton Tramway had two passenger carriages and 11 goods and livestock wagons. The passenger carriages were similar to those used on the Moreton Mill tramway systems and the other half was open for the carriage of cream cans and other commodities.



A passenger train on the Mapleton Tramway

There was undoubtedly at least one "toast-rack" style coach whilst some bogie flat wagons could be fitted with temporary seating for use when an excursion train was required.

The Mapleton Tramway closed on 31 December,

Buderim Tramway

The Maroochy Shire Council undertook another tramway project at the same time it was developing the Mapleton Tramway. This line started at Palmwoods, on the main Government railway line, about xx [sic] miles south of Nambour. The line ran to isolated districts during flood times. The eastwards up the mountain to Buderim. Strangely, this line was built to 2' 6" gauge on the that it is highly unlikely that such services will ever recommendation of the distinguished engineer, operate again. George Phillips, who oversaw the project.

cylinder Shay geared engine and a Krauss 0-6-2T. to flooding and damage to road bridges. The Colonial The Krauss was by far the most popular locomotive Sugar Refining Company made a locomotive and

ubiquitous four wheel cane trucks fitted with on the line with the Shay suffering technical difficulties. Both engines were fitted with Westinghouse brakes.

> When the line opened in 1915, rolling stock consisted of one bogie passenger carriage and a bogie guard's van each 20 feet long. These were also fitted with Westinghouse brakes. There were also seven 4wheel open wagons with a 5' 0" wheelbase. They were fitted with the piping necessary to carry the air through the train for the Westinghouse brakes but were only fitted with handbrakes themselves. Shillito and Sons of Ipswich built all nine vehicles.

The Buderim Tramway was closed in 1935.

The Stannary Hills Mines and Tramway Company built a 2'0" gauge railway from Boonmoo, on the Chillagoe Railway, along Eureka Creek to Stannary Hills and they Rocky Bluff, 21 miles from Boonmoo. tramways. Public traffic to Stannary Hills commenced on 9 May, 1902 and to Rocky Bluff on 18 November, 1902.

The Irvinebank Mining Co. then built a tramway from Stannary Hills to Irvinebank which opened on 29 January, 1907.

Whilst ore traffic and mining supplies were the main traffic, passengers were also catered for. Prior to 1911, two passenger trains per day operated between Irvinebank, Stannary Hills and Boonmoo. This was reduced to one train a day after 1911.

These tramways had some interesting locomotives including two 2-6-0Ts built by the Falcon Engine & Carriage Co., a 4-4-2 built by Borsig in Berlin, an Avonside 0-6-2T and several Krauss locos.

The Stannary Hills company's first passenger carriage was a small 4-wheeler converted from a tipping wagon through fitting a roof and seats. The company's workshops at Stannary Hills built two bogie coaches having a capacity of 24 passengers and 26 passengers respectively. These both entered service in 1902.

Little is known of the Irvinebank Tramway rolling stock. There is an excellent local museum in the old Irvinebank Tramway station building at Irvinebank where more information can be found.

Flood Times -- Herbert River District

The cane railways have in the past provided services introduction of Rail Safety Accreditation has meant

In March 1967 and again in January 1968 the Two locomotives were used on this line being a 2- Abergowrie district, west of Ingham, was isolated due

Council to enable continued public access to the Railway Research Society of Australia and the district pending repairs to the roads. The Abergowrie Australian Narrow Gauge Railway Museum Society district then had a population of about 1,500 people ran an excursion from Howard Street Yard to who had been isolated.

The tram used was a Simplex diesel locomotive fitted with an extended cab, a Decauville coach used on the former passenger service on the Lucinda Point Tramway, the 4-wheel "bread and meat" van and a couple of bogie flat tops formerly used for the transport of bagged sugar. Traffic included provisions for the local community, passengers and motor vehicles. A small International truck was even carried on one of the flat wagons at times. A timetable was operated for six days per week. The base of operations was McKell's Depot, a marshalling yard and locomotive depot on the Abergowrie Line.

Other mills, such as South Johnstone Mill, near Innisfail, have also operated special passenger trams in flood times. Special ambulance trolleys have also operated at a number of sites including the Innisfail Tramway (based at South Johnstone) and on the Douglas Shire Tramway. Both these trolleys were built by the Ipswich Railway Workshops.

Excursions/Picnic Trains

A few mills, in earlier times, would operate an end of crush picnic train to a local area where a party would be held to celebrate the end of the crushing season and the approaching Festive Season. Rolling stock used would vary depending on the mill.

Liverpool Creek, for many years. These were generally organised by the Mourilyan School of Arts. They were always well attended with people coming from all over the district. The mill would provide the locomotives and fuel, the crews would donate their time and the Queensland Government Railways would provide "H" wagons from their Innisfail Tramway fleet. Three trains were necessary with one from the mill, one from Boogan and one from the Harbour Line. Steam locos were generally used and later diesel locomotives were utilised. These trains ceased when the Government Railway could no longer provide "H" wagons due to the changeover to bulk sugar (about 1961).

Some mills, such as Plane Creek at Sarina, fitted wooden planks as temporary seating on four-wheel wholestick cane trucks to carry the partygoers to their destination. Passengers were generally the mill workers and local cane farmers with their families.

The Moreton Mill has made available a few excursion trains since the demise of its passenger services in 1935. Two in particular, are of interest. In 1957, the Insurance forced this operation to close down in Queensland Division of the Australian Railway Historical Society and the Australian Model Railway Association ran an excursion from Brisbane using one of the new 2000 Class rail motors and then over the Moreton Mill tramway to Bli Bli using the Shay

rolling stock available to the Hinchinbrook Shire locomotive. Narrow gauge enthusiasts from the Light Dunethin Rock in more recent times. The vehicles used were ex-Mapleton Tramway flatcars fitted with new timber sleepers covered with plastic bags (to protect the passengers from splinters!) as temporary seating and a bogie navvies coach. Motive power was in the form of an EM Baldwin 0-4-0 DH.



A picnic train at South Johnstone Mill in 1922

The Victoria Mill at Ingham continues to offer a short steam train ride for children at their staff Christmas parties, using the venerable Hudswell Clarke 0-6-0 "HOMEBUSH". This locomotive is used in September every year on a section of line near the mill for the annual Maraka Festival. Queensland Transport under the Transport Infrastructure Act has specially accredited the section of track and these operations.

Tourist Trains

The Mourilyan Mill ran special picnic trains, usually to The operation of tourist passenger trains over cane railway networks has been mooted for decades. Proposals for such operation had been put forward by the Maroochy Shire Council for Moreton Mill tramways at Nambour in the 1960s.

> The severe financial downturn in the sugar industry of the 1980s, saw a number of mills diversify into a number of different projects from flower growing to tourism. The Mossman Mill started its Ballyhooley Tourist Train service in 1981 using a second-hand Bundaberg Fowler steam locomotive they had bought from the Millaquin Sugar Co. at Bundaberg. It proved so popular that a further Bundaberg Fowler and a Hudswell Clarke locomotive were also purchased and the line from Ferndale Junction on the Mowbray Line, was rebuilt to Port Douglas along its original route almost 30 years after it had been pulled up. The coaches were built locally using canetainer wagon frames and bogies.

> The Mulgrave Mill started its Mulgrave Rambler tourist service in 1989. The bogie coaches were specially built for this project. Rising Public Liability 1995.

> A theme park was set up near Hambledon Mill called Sugarworld. It used an EM Baldwin 4w DH loco and a number of converted 5-wheel cane trucks for a

short ride around the park. It was not a great success different and an assortment of vehicles has been and closed soon after the Hambledon Mill closed in used for the transport of track workers to their task. 1991. The area is now occupied by a housing estate.

Navvies

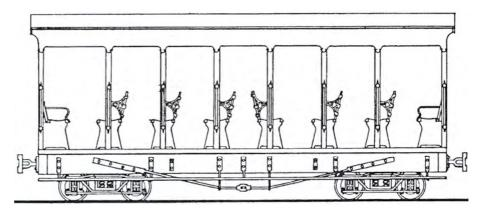
Most railways have used various types of rail transport for their track maintenance staff at some time. The sugar industry in Queensland has been no

These days track workers are transported to their work sites in dual cab trucks and 4-wheel drives. In earlier years they used everything from converted cane trucks to purpose-built carriages and, in some cases former passenger cars.

Section 2 includes Acknowledgements and References

7 Compartment Car (drawing from Armstrong and Verhoeven, p 76). This is likely one of the three Innisfail Tramway coaches built in the Ipswich Workshops in 1915.

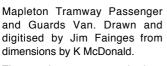
Looking like miniature versions of Brisbane's "toast rack" trams, these Innisfail Tramway coaches had solid ends and seated 32 passengers in the seven open compartments. (Armstrong and Verhoeven, p 75)





New Zealand soldiers come down to see the [Fijian] Free Train during World War Two. Photograph: Alexander Turnbull Library Wellington, from Dyer & Hodge, p 57.

While this photo was taken in Fiji, similar passenger coaches would have been used on CSR systems in Australia.



The coach compartment had an inward facing wooden benche along each side.

